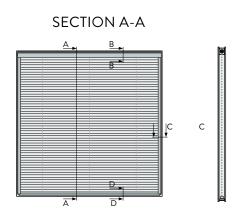
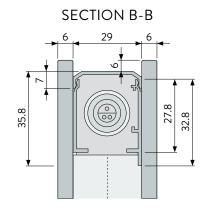
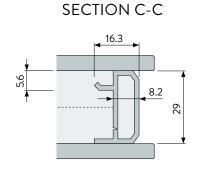
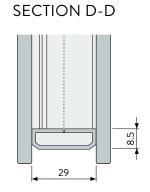


DETAILED DIMENSIONS in mm

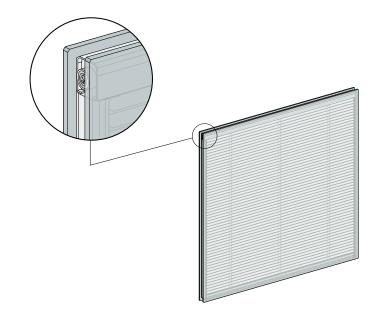








POWER AND COMMAND SOCKET

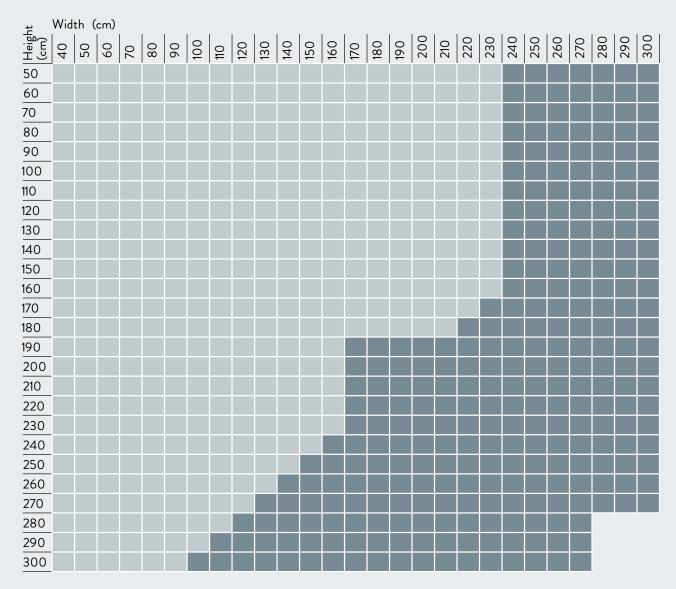


FEASIBILITY

To select the unit configuration compatible with the opening dimensions, consult the table below.

NOTE

Units wider or higher than 300 cm are feasible - Require confirmation from Orshade.



- Single motor system
- Dual motor system



DESCRIPTION

The **DM9035** is a small, yet powerful 24 V DC, synchronized encoded motor.

It is designed specifically for the operation of shading systems, encapsulated in insulating glass units. The motor is fitted with two gearboxes, spreading the load on two output shafts to ensure a long trouble-free lifetime of the complete system, and high lifting capacity.

A single **DM9035** operates bling units in sizes of up to 4 M2.

Bigger units are opearated by a unique dual motor system.

FEATURES

- Noise reduced
- Suitable for air or gaz filled units
- · High accuracy positioning
- Tested for minimum 80,000 cycles
- Fully Synchronized operation of multiple blinds of varying sizes.
- Operation via pushbuttons, KNX interfaces and Remote-control systems.

CAUTION

- DM9035 is to be controlled by electronic controllers approved by Orshade only.
- For use in IGU or indoor use only.

TECHNICAL SPECIFICATIONS

Motor	Bühler motor
Voltage nom.	24VDC
Voltage min.	16VDC
Voltage max.	25VDC
Nominal sync spd	40 rpm
Torque, stall	1,8 Nm
Current nominal	40-580mA
Current Max	coded current loop
Encoder	-20~105°C
Operating temp	EN60730-1
Standards	IP 40
Protection index	23X25X210MM
Size	230g



DESCRIPTION

The **DM9040** Smart-motor is a small, yet powerful, 24VDC encoded motor, with an integrated electronic control unit. It is designed specifically for the operation of shading systems, encapsulated in insulating glass units.

The **DM9040** allows synchronized Tilt and lift functionality of multiple blinds, as well as fully electronic end positioning of the blind, ensuring superior blind lifetime. The motor is fitted with two gearboxes, spreading the load on two output shafts, ensuring a long lifetime of the complete system, and high lifting capacity.

A single DM9040 operates blind units in sizes of up to 4 M2.

FEATURES

- Noise reduced
- Suitable for air or gas filled insulating glass units.
- · High accuracy positioning
- Tested for minimum 80,000 cycles

CAUTION

- Follow instructions carefully.
- For use inside and IGU or indoors only.

TECHNICAL SPECIFICATIONS

	D"II
Motor	Bühler motor
Voltage nom.	24VDC +/- 5%
Nominal sync spd	40 rpm
Torque, stall	1,8 Nm
Current nominald	40-580mA
Current Max peak	800mA
Encoder	Magnetic
Operating temp	-20~105°C
Standards	EN60730-1
Protection index	IP 40
Size	23X25X210MM
Weight	230 g





MCU9201

DESCRIPTION

The MCU9201 blind controller is designed to meet the specific needs of blind systems encapsulated inside insulating glass units. The MCU9201 is perfectly compatible with all types of Orshade motors, the new active encoder systems allow a perfect synchronization between blinds, whether they are the same or of different sizes.

The 9201 is programmed to ensure blind performance over time and protect it from mechanical and electrical damage. Maximum protection is achieved with features such as Softstop with reverse, down-on-boot and individual power and positioning for each blind. The controller also measures the temperature inside the IGU, and allows operation cut off in extremely cold climate, where vacuum is more likely to occur.

The controllers are also set up to protect the motor from short circuit.

CAUTION

- Only for use with compatible motor/encoders
- Only for indoor use.



TECHNICAL SPECIFICATIONS

Type number	MCU-9201P
Voltage nom.	24VDC
Load nominal	16VDC
No of channels	1
No of Groups pr. ch.	4

CONNECTIONS

J1:

7	RS48 data A/+
6	RS485 data B/-
5	Input grp. DOWN
4	Input grp. UP
3	GND/Scrn
2	GND
1	+24 VDC

J2:

1	Motor +
2	Encoder
3	Motor -

MCU9206

DESCRIPTION

The MCU9206 blind controller is designed to meet the specific needs of blind systems encapsulated inside insulating glass units. The controller contains 6 channel for the operation of 6 individual blinds. The MCU9206 is perfectly compatible with all types of Orshade motors. the new active encoder systems allow a perfect synchronization between blinds, whether they are the same or of different sizes.

The 9206 is programmed to ensure blind performance over time and protect it from mechanical and electrical damage. Maximum protection is achieved with features such as Softstop with reverse, down-on-boot and individual power and positioning for each blind. The controller also measures the temperature inside the IGU, and allows operation cut off in extremely cold climate, where vacuum is more likely to occur.

The controllers are also set up to protect the motor from short circuit.

FEATURES

- Pushbuttons for height programming directly from the controller.
- DIN rail compatible
- Short circuit protection
- Mechanical wear protection
- Temperature limit optional
- Perfect synchronization of hundreds of blinds



TECHNICAL SPECIFICATIONS

Type number	MCU-9206H
Voltage nom.	24VDC
Consumption	<10 A
No of channels	1
No of Groups pr. ch.	4
Config Tool	BC9305

CONNECTIONS

J1:

7	RS48 data A/+
6	RS485 data B/-
5	Input grp. DOWN
4	Input grp. UP
3	GND/Scrn
2	GND
1	+24 VDC

J2:

1	Motor -
2	Motor +
3	Encoder
4-18	Sequence is repeated for each of the 6 ch.

RF9170 avaliable in VBE29

DESCRIPTION

The Orshade remote control type **RFR9170** operates up to 30 individual or groups of blinds/pleated curtains. The number of units in each group is unlimited.

The names of the different groups can be customized and shown in clear text on the handheld unit's OLED display, along with the group's number. Each group or individual blinds can be lifted, lowered or tilted separately.

One receiver can have up to 16 remote controls paired to it. An unlimited number of receivers can be in a system.

The handheld remote control is powered by a rechargeable battery, which is easily charged by a simple USB charger. When fully charged, the remote will typically operate for more than a year, with normal use.

FEATURES

- 30 channel remote
- Name of groups in Clear text
- High visibility OLED display
- Rechargeable battery up tp 1 year normal use on a fully charged battery

TECHNICAL SPECIFICATIONS

Battery	3,7V LiPo 350mAh
Operates on	ISM 868,5MHz/ FCC915MHz high band, 5m
Sensitivity	-104dbm
Range	~30m inside building, depending on wall material and buildup
Standards	FCC/ETSI TR 102 649-2 v1.2.1 (2010- 06), Part 2 SRD, Short Range Device

